# LEDIL

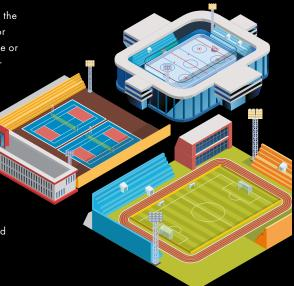
Guide for sports lighting optics V1-0 / 2025



#### Sports lighting in a nutshell

There is a huge variety in the size, standard and location of sporting venues and stadiums around the world. Venues may be indoor or outdoor, small or large, in rural or urban locations and either single or multi-discipline, but they all have a need for their own lighting requirements.

Stadiums especially, can be unique pieces of architecture, with a need for specific lighting to showcase or enhance the building itself. Venue owners, players, spectators, television broadcasters and their audiences have different needs, and therefore **lighting solutions must be flexible** so that events can be played and enjoyed by all stakeholders.



#### Good sports lighting



#### Why LEDiL?

All our optics for sports venues and stadiums fully comply with current standards set by different standards authorities. Our modular optic design makes **mixing and replacing** different beam types inside one luminaire easy, allowing the same light engine to be used for multiple purposes.

Sports venue lighting luminaires must perform well in all conditions, and our high-quality optics and IP-capable products ensure a long product lifetime, even in the most extreme environments.

## Things to consider in sports lighting

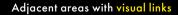
Make our optics the heart of

your luminaire to optimise cost, efficacy and

light distribution

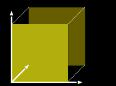
with great results.

The layout(s) of sports areas





Primary and additional uses





The volume(s) of the field(s) of play

Lighting requirements

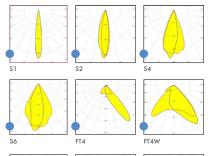
# Gamechanger

#### SPORT-2X2

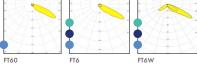
### Low glare optics for all types of sports lighting

- Allows optimal lighting conditions for both players and spectators that meet standards and requirements of different sports
- Symmetrical and asymmetrical beams designed for low glare sports lighting floodlights
- Enables the creation of energy efficient and neighbourhood friendly lighting installations

**Compatibility:** Optimised for HP 3535 and compatible with up to 5050 size flat LED packages.



50×



SQ-SC2
2X2
IP-24

#### SPORT-2X2 application examples

#### Football field

6 poles		
Optics:	SPORT-2X2-S1	
Efficiency with protective glass:	87 %	
Mounting height:	30 m	
Luminous flux (total):	9430 klm	
Power (total):	74 234 W	
Led outputs		
Single LED:	1200 lm	
Corner pole:	1906 klm (1588 LEDs)	
Middle pole:	1570 klm (1308 LEDs)	
Number of optics		
Corner pole:	397 pcs	
Middle pole:	327 pcs	
Total:	2242 pcs	
Results from calculation grid		
Average:	500 lx	
Min:	370 lx	
Max:	628 lx	
Min/Average:	0.74	
Upward light ratio (ULR):	1 %	
GR Max (CIE112):	49	
Source intensity at 140 m:	0.67 kcd	
(eligible for post-curfew E2 (CIE	1917, IESNA 1999)	

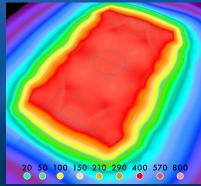
#### Multi-purpose indoor sports facility


3 lighting scenes to meet 3 different sport requirements with 1 setup

58 pcs
16 pcs
10 m
19 x 32 m
1344 – 1585 W
$2.2 - 2.6 \text{ W/m}^2$

	Basketball	Badminton	Volleybo
Field results			
E Average	242 lx	316–317 lx	233 lx
Uo	0.69	0.73	0.66
Vertical illumi	nance levels on	net	
E Average		62 lx	56 lx
Uo		0.42	0.37







\*Based on individual lighting scenes



#### SPORT-IP-24

Ingress protected lens array for sport lighting with flat 5050 size LED packages

- Allows **optimal lighting conditions** for both players and spectators
- Boosts luminaire efficiency by eliminating the need for a protective plate
- Asymmetrical beams designed for **highly efficient** sports lighting floodlights
- Enables the creation of **energy efficient**, **dark-sky friendly** lighting installations

**Compatibility:** Optimised for flat high power 5050 size LED packages such as:

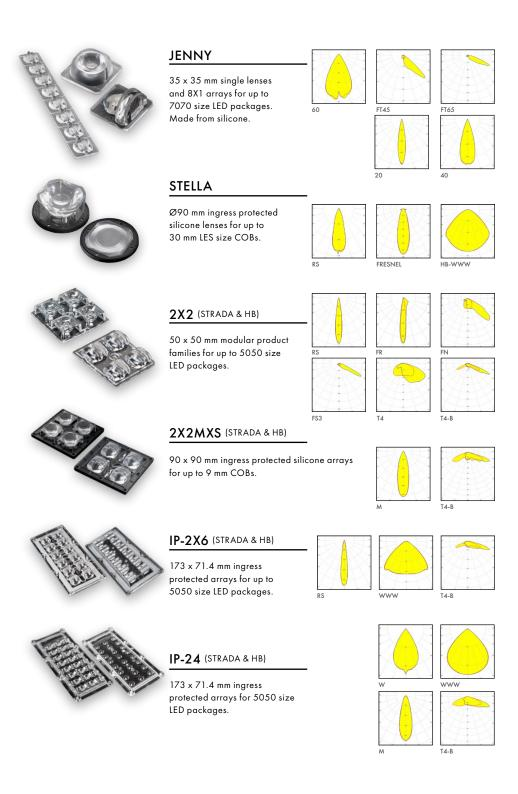
- CREE J/JR5050 OSRAM DURIS S8
- LUMILEDS LUXEON OSRAM OSCONIQ S 5050 5050 square
- 5050 square SAMSUNG LH502C
- NICHIA 48x series SEOULDC 5050 6V

#### SPORT-SQ-SC2

- Optimised for automated assembly, designed for versatility and efficiency
- Fast and easy mounting using SOLDER-CLIP-2 suitable for automated assembly
- Versatile single led platform create flexible luminaire designs
- Maximum lumen output with **7070 LED packages**

**Compatibility:** Compatible with up to 7070 size flat LED packages





# How to read polar curves

#### 0° to 180°

Longitudinal light distribution

#### 90° to 270°

Horizontal light distribution The polar curve can be used to estimate optimal beam for installation

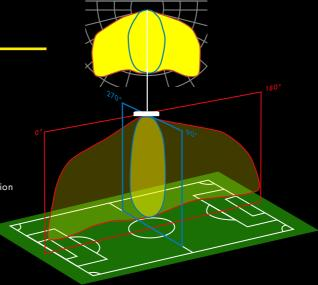
#### **Technical support**

- Simulations to show optic performance in real applications
- Guides and tips for installations
- Thermal analysis for luminaire designs


#### Contact our tech support experts:

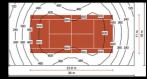
Global tech.support@ledil.com

North America tech.support.us@ledil.com











Ledil Oy (Headquarters) Joensuunkatu 7 FI-24100 SALO Finland Ledil Inc. 228 West Page Street Suite D Sycamore IL 60178 USA Ledil Optics Technology (Shenzhen) Ltd. #405, Block B, ShenZhen Casic Motor Building, No.7 LangShan #2 Road, Hi-Tech Ind. Park(N.), Nanshan District, Shenzhen, 518057 P.R.China

The information contained herein is the property of Ledil Oy, Joensuunkatu 7, FI-24100 SALO, Finland, and is subject to change without prior notice. Please visit www.ledil.com for additional information, such as the latest photometric files, 3D mechanical models, and application notes relating to handling, gluing and taping. LEDiL products are IPR protected.